




# THE ORIGINAL

DRY BULK LEVEL MEASUREMENT & CONTROL



This catalog was published in 1964, nearly 30 years after Bindicator® began serving the industry.



#### THE ORIGINAL

Since 1936, Bindicator® has manufactured level devices to solve the toughest bulk material handling challenges. Bindicator has a long history and extensive experience in dry bulk level measurement with over one million level instruments at work every day around the world.

# RELIABLE, DURABLE, HIGH-PERFORMANCE

The heavy-duty, rugged design of Bindicator® products allows them to withstand rough treatment and extreme environmental conditions. Bindicator products are built in an ISO-9001 factory and are endorsed by leading approval agencies including UL, FM, CSA, ATEX and IEC.

#### TRUSTED APPLICATION EXPERTISE

Bindicator® is well known for application engineering expertise and after sales service support. Bindicator application engineers and service technicians understand the many variations of bulk materials and the vessels in which they are stored and processed. Application experts take sincere interest and responsibility in ensuring the right product is applied in each application.

### STABILITY AND LONGEVITY

Bindicator® has been a leader in the dry bulk material handling industry for over eight decades by delivering value through rugged and reliable products and service. Bindicator stands behind its products and will continue to do so for decades to come.

# **ROTO-BIN-DICATOR®**

### Rotary Paddle Level Switch

The Roto-Bin-Dicator® is the most universal of all level sensing technologies and is the most popular level switch used in dry bulk materials. The Roto-Bin-Dicator is a rotating paddle-type bulk material level sensor. It offers a wide variety of paddle options for unequaled application versatility. It is easy to install and requires no special tools or calibration.



**Easy to Install** 

- No calibration required
- Simple mechanical device
- Test in place with magnetic key FOB (SuperSafe versions)

### **Flexible**

- Wide variety of paddle options
- Custom process fittings available
- Custom shaft extensions
- Mount in any orientation

# **Unique Design**

- Few moving parts
- Motor heats cavity, reducing moisture build-up
- High and low level fail-safe protection
- Red and green lights indicate power and alarm status (SuperSafe versions)



A mechanical motor turns the Roto-Bin-Dicator® paddle when bulk material is not present. When bulk material comes into contact with the paddle, the resistance to movement is sensed, causing the relay to change state. Unique to the Bindicator model, the motor continues to run when the paddle rotation stops, providing moisture and seize protection. The switch remains engaged until the paddle is free to turn again.

# **Multiple Configurations**



Additional paddles and accessories available.

S	Power Requirements	24/120/240 VAC, 24 VDC
Specs	Fail-Safe Operation	Low and High depending on model
k S	Process Temperature	-40° to 200° F (-40° to 194° C) Standard Higher temps achieved with optional Extension
Quick	Switch or Relay Output	SPDT up to 10 amps dependent on version
Ø	Approvals	CHUUS EX IEC RECE C E

3

www.bindicator.com

# **VRF®II SERIES**

### Variable Radio Frequency Level Switch

The VRF® II Series point level sensor detects dry bulk materials, liquids or slurries in a silo, bin or other vessel. The durability of the VRF II makes it well suited for challenging applications involving high temperature, high pressure or corrosive materials. The VRF II is also a highly sensitive device, making it ideal for detecting a wide range of materials including low dielectric fly ash or plastics.



Advanced VRF® II Series

# **Sensitivity and Control**

- Adjustable sensitivity to detect a wide range of materials from grains to plastics
- Adjustable time delay
- Ignores non-conductive build-up on the probe
- Field selectable fail-safe

# Flexible Design

- Universal Power: connect to AC or DC without adjustment
- Customized process fittings available
- Wide variety of probe options including cable probe and probe extensions
- Remote electronics, up to 100 ft (30 m)

# **Easy to Install and Calibrate**

- Test in place and calibrate with magnetic key FOB
- Red and green lights indicate proper calibration and signal alarm
- Automatic calibration no potentiometers involved



The VRF® II continuously monitors the probe's impedance (capacitance, resistance and inductance) with respect to ground. When there is a change in the impedance, the digital signal processor changes the status of the output relay to indicate the presence or absence of material. Unique to Bindicator is the wide range of materials this technology can detect. Low dielectric materials such as fly ash and plastics are not a problem for this highly sensitive device.

# **Multiple Configurations**



	Power Requirements	Universal 110-240 VAC, 50/60 Hz; 24-48 VDC
		Electronics: -40° to 158° F (-40° to 70° C)
KO.	Temperature	Probe: -40° to 993° F (-40° to 534° C) depending on probe
Specs		<ul> <li>* Lagging and/or remote electronics available for higher temperature applications</li> </ul>
	Output	DPDT 8A resistive @ 240 VAC or 30 VDC Auxiliary relay available
Quick	Pressure Rating	Up to 150 psi (10 bar)
ğ	Sensitivity	Materials with dielectric constants down to 1.2
	Remote Electronics Distance	Up to 100 ft (30 m)
	Approvals	C USTED US EX

# **PULSE POINT™ II SERIES**

# Vibrating Level Switch

Pulse Point<sup>™</sup> II is designed for light weight solids such as sawdust, tobacco and dry cereals. The proven, highly sensitive technology and versatile design of Pulse Point II makes it the ideal solution for bulk level measurement in tanks and silos.



# **Flexible Design**

- Universal Power: connect to AC or DC without adjustment
- Customized process fittings available
- Extended assemblies to 15 feet
- Remote electronics available

### **Versatile**

- Liquid/solid interface for detection of solids in liquid
- Adjustable time delay
- Adjustable sensitivity settings detect material densities as low as 0.5 lbs/ft³ (8 kg/m³)
- Build-up detection

### **Ease of Use**

- Test in place with magnetic key FOB
- Red and green lights indicate power and signal alarm
- No calibration required



When electrical voltage is applied to the Pulse Point II, piezoelectric crystals at the base of the fork begin to oscillate at a fixed frequency. When material contacts the fork, the oscillation diminishes. This change in oscillation frequency causes the crystals to send a signal to the electronics which then change the state of the output relay.



	Power Requirements	Universal 110-240 VAC 50/60 Hz; 24-48 VDC
Ŋ	Temperature	Electronics: -40° to 158° F (-40° to 70° C)  Fork: -55° to 302° F (-48° to 150° C) depending on fork  * Lagging and/or remote electronics available for higher temperature applications
Specs	Output	DPDT 8A resistive @ 277 VAC or 30 VDC Auxiliary relay available
¥	Pressure Rating	Up to 150 psi (10 bar)
Quick	Sensitivity	Adjustable; bulk density down to 0.5 lbs/ft³ (8 kg/m³)
U	Maximum Particle Size	³/ <sub>8</sub> in. (9.5 mm)
	Remote Electronics Distance	Up to 100 ft (30 m)
	Approvals	¢₩us €x IEC

# **BIN-DICATOR®**

### Diaphragm Level Switch

Bin-Dicator® diaphragm-type level switches were the original electromechanical point level devices in the industry. With their flush mount, easy to install design, they remain the go-to solution for applications where clearance is limited or where protrusions into a vessel are not acceptable. All installation and servicing can be done from outside the vessel. No power is required to operate the switch which is actuated by the pressure applied when material comes into contact with the diaphragm.



### **Bantam™**

- 5<sup>3</sup>/<sub>4</sub> in. diameter
- Light duty
- Teflon® or Neoprene diaphragms available



### **Auto-Bin-Dicator®**

- 8 in. diameter
- Explosion proof model available
- Neoprene or stainless steel diaphragm material



### **Model A**

- 101/4 in. diameter
- Explosion proof model available
- Several diaphragm material options

LA LA
74
(U)
-4
(1)
•

Switch	SPDT up to 20 amp resistive @ 250 VAC
Temperature	Up to 1000° F (538° C)
Diaphragm Material Options	Neoprene Rubber, Canvas, Fiberglass, T-302 Stainless Steel, Silicone Rubber, Teflon® Coated Fiberglass

# **BIN-FLO®**

### A Simple & Efficient Aerator



The Bin-Flo® aerator is a simple and efficient means of introducing air into finely ground material and is widely used in the management of dry bulk materials. Bin-Flo aerators can be mounted from inside and outside a silo with various mounting kits available.

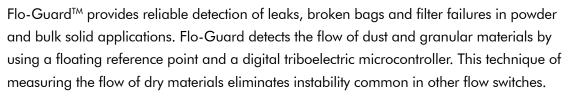


Bin-Flo® Aerators

SOU	Diffuser	Cotton (Canvas): Up to 180° F (82° C); Fiberglass: Up to 600° F (316° C)
Specs	Diffuser Frame	Galvanized Steel 16 mesh or 316 Stainless Steel mesh
uick	Body	Zinc plated steel or stainless steel
ğ	Dimensions	L Series: 3.75 x 7.5 in. (9.5 x 19 cm); LL Series: 6 x 12 in. (15 x 30 cm)

# **FLO-GUARD™**

### Super Sensitive Flow Switch for Dust Detection





	Probe	Available in lengths from 3 in. to 5 ft (7.6 to 152 cm)
ecs	Pressure	50 psi (3.5 bar)
Specs	Output	5A DPDT relay Field adjustable fail-safe
Quick	Dust Concentration	Minimum 0.00028 gram/ft³
Ø	Enclosure Ratings	General purpose NEMA 4X; Explosion-proof NEMA 7/9
	Approvals	Hazardous Location: UL (US and Canada) Class 1, Groups C&D, Class II, Groups E, F, G

# YO-YO™ SERIES

### Weight and Cable Level Indicator

The Bindicator Yo-Yo<sup>TM</sup> provides reliable, continuous weight and cable level measurement specifically for inventory management of dry bulk materials.



### **Features**

- Silo heights up to 200 ft with Mark-4
- Accurate readings with 1 cm resolution
- Isolated 4-20 mA output for connection to PLC or DCS
- MODBUS RS-485 communication
- ORB™ Compatible
- Angled roof mount kits available
- Unique inhibit feature to prevent Yo-Yo from taking measurement during fill process

# **Operating Principle**

The Yo-Yo<sup>TM</sup> is a continuous level device that automates the mechanical drop-line technique. At programmed time intervals or on demand, a weight drops into the vessel, stops when it comes into contact with material and then returns to the top of the bin. The distance the weight has traveled is recorded and converted to a level measurement.

SO	Power Requirements	115/230 VAC
Specs	Output	MODBUS, Analog 4-20 mA optically isolated (user sourced) into 600 ohms max
uick	Mounting	3" NPT, ANSI flange available
Ø	Enclosure Rating	GP-4: NEMA 4; Mark-4: NEMA 4/7/9



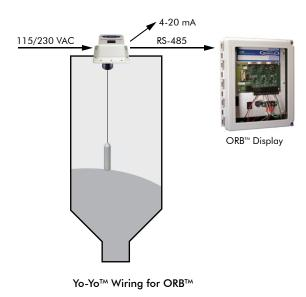
# Yo-Yo™ Display


The Yo-Yo<sup>TM</sup> display programmer allows for configuration of either a single sensor or a whole system. An adjustable autotimer sets automatic measurement cycles ranging from 2 minutes to 1 week. While in operating mode, the display will show the sensor address, sensor name, measurement in the specified units, percentage and the status of the current device.



### **Features and Benefits**

- Remote sensor set-up and configuration
- Easy to read LCD display
- Measurement on demand
- Enable/Disable Yo-Yo sensor
- Monitors up to 99 Yo-Yo sensors
- Optional heater for environments below -4° F (-20° C)
- Up to 4000 ft wired distance





# **MP SERIES RADAR**

### Through Air Radar Level Transmitter

The MP Series radar transmitter is used for non-contact level measurement of dry bulk materials. The high 26 GHz pulse frequency allows the MP Series radar to maintain its accuracy and reliability in challenging environments such as dust or steam applications.





### **Features & Benefits**

- Easy to read, liquid crystal display
- 26 GHz transmitting frequency ensures high accuracy and reliability in difficult environments
- Swivel flange allows for optimal beam positioning
- Cover or Air Purge prevents material buildup inside the antenna
- ORB<sup>TM</sup> compatible for a comprehensive inventory management system

# **Operating Principle**

The MP Series radar measures the level of material in a bin or silo by monitoring the time it takes for an emitted microwave pulse to travel from the level meter to the surface of the material being measured and back to the meter. This time is calculated into distance which is then translated into a level measurement.

	Power Requirements	20-32 VDC
Specs	Output	2-wire, 4-20 mA, HART communication
	Maximum Measuring Distance	230 ft (70 m)
Quick	Transmitting Frequency	26 GHz
Ø	Beam Angle	Approximately 8 Degrees
	Operating Temperature	Housing: -40° to 140° F (-40° to 60° C) Antenna: -40° to 302° F (-40° to 150° C)

# SONO-TRACKER™





The SonoTracker™ Ultrasonic System can monitor up to 16 transducers of various frequencies to measure level, flow and differential level of bulk materials. The SonoTracker controller has an integral keyboard and display providing easy access for programming and is available in AC or DC powered versions. Bindicator can help design a system solution to include the appropriate transducer for specific applications and environments.



### **Features & Benefits**

- Robust, NEMA-4X Enclosure
- Non-contact sensors
- Built-in Optically Isolated Serial Port for reliable and flexible interfacing
- Quick, menu-driven set up, no special software required
- ORB-enabled for remote inventory communication
- Combine level, flow and differential level functions in one system
- Multiple transducers available to suit a variety of materials and distances

	Power Requirements	110/240 VAC or 24 VDC
S	Measuring Distance	Up to 100 ft (30 m) depending on sensor
Specs		SPDT up to 10 A; plug-in modules of 2, 4, 5 and 8 relays each
X S	Output	4-20 mA; plug-in modules of 2, 4 and 8 outputs with common isolation
Quick		RS-422 for digital interface with ORB™
Ø	PLC Interface Option	32 channel block transfer, 6 channel discreet transfers, Profibus-DP Slave
	Enclosures	NEMA 4X fiberglass reinforced polyester
	Temperature	Up to 230° F (110° C) depending on transducer

# **TDR-2000**

### Continuous Level Sensor

The TDR-2000 provides continuous level measurement utilizing guided wave radar technology. For many applications, the TDR-2000 is an economical and superior alternative to capacitance, ultrasonic or plumb bob technologies.



# Reliable in Dynamic Process Conditions

- Insensitive to changes in dielectric, pressure, conductivity, vacuum, humidity, dust, viscosity, vapor, bulk density, temperature or turbulence
- Ideal for dirty service applications

### **Easy Installation**

- Simple to install in new tanks or retrofit in existing tanks.
- Can be installed while tank is in service
- Suitable for a broad range of tank sizes and geometries
- Factory calibrated and configured



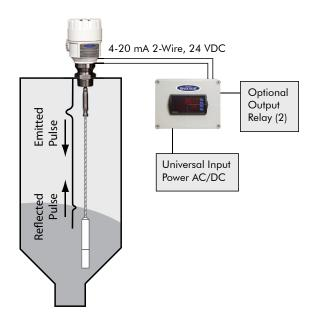
PRD1000 in NEMA 4X Enclosure

## **Power Supply and Local Display**

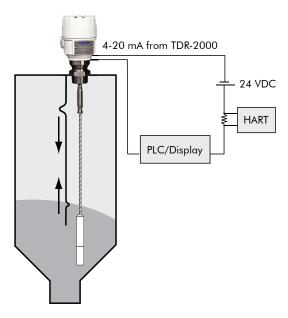
The PRD1000 is a power supply and local display meter for use with the TDR-2000. It is available in 85-265 VAC or 12-24 VDC with up to two relays. Optional features include a NEMA 4X enclosure and RS-485 serial adapter.



The TDR-2000 uses a cable to guide a microwave signal to the material surface and back up to the sensor. Guided wave radar is a consistent and reliable technology that is not affected by dust or material characteristics such as dielectric constants.



TDR-2000 with PRD1000 24 VDC Power Supply



HART Enabled TDR-2000

	Power Requirements	24 VDC (18 to 35 VDC)
Ŋ	Operating Pressure	232 psi (16 bar)
Specs	Output	2-wire, 4-20 mA, HART Communication Relay optional with PRD1000
k S	Measuring Range	Flexible Probe: Max of 79 ft (24 m)
Quick	Process Connection	1½" <b>NPT</b>
Ø	Probe Materials	Flexible 316 SS Cable
	Temperature	-22° to 194° F (-30° to 90° C)

15

# **ORB**<sup>TM</sup>

### **Inventory Management System**

The ORB™ Remote Inventory Management System transforms inventory and process data into valuable information that can increase productivity and reduce supply chain costs. Connecting to instrumentation via serial and 4-20 mA dedicated interfaces, the ORB becomes a gateway between process instruments and the Internet. The ORB contains a database and an integrated web server which provide reliable means of gathering, storing and transmitting real-time inventory data via a LAN or the Internet. High volumes of data can be managed by users within the plant or remotely from any device that has internet connectivity.



ORB™ Iniput Box

# **Inventory Data Management**

- Access inventory information and stored data from a remote location via the Internet
- Manage multiple sites with multiple vessels
- Set notifications/alarms to automatically send alerts via email
- Integrate or import data to the ERP System
- Store historical data
- Run reports for tracking trends or other statistical measures

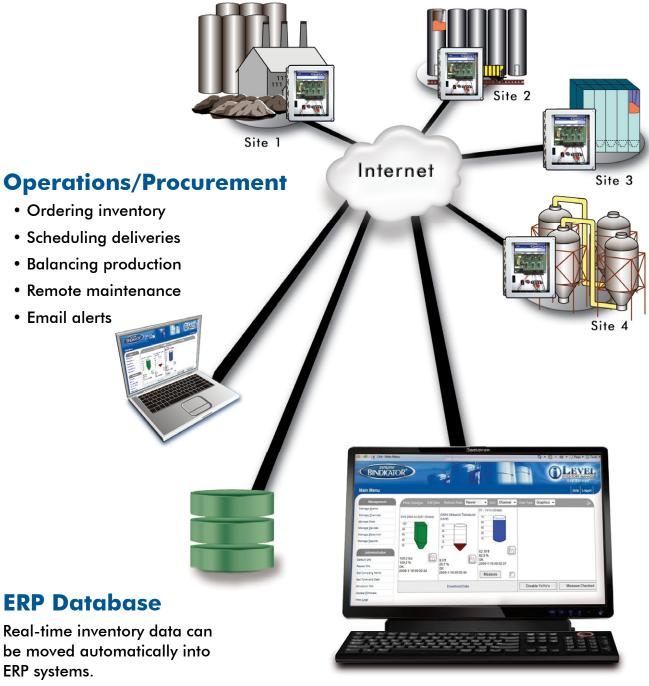
# **Supply Chain Management**

- Automate re-order process with suppliers
- Grant individual permissions for remote supplier communication
- Improve efficiencies with real-time accessibility to inventory levels and working capital utilization
- Facilitates multi-site inventory strategy and just-in-time replenishment

# **Site Maintenance Efficiency**

- Store and replicate calibration settings for all vessels remotely
- Maintain instruments remotely
- Eliminate routine and manual inventory reporting





# **Headquarters/Accounting**

- Real-time inventory
- Usage trends
- Vendor managed inventory
- MS Excel compatible





150 Venture Boulevard Spartanburg, SC 29306 Phone: (864) 574-8060 Toll Free: (800) 778-9242 Fax: (864) 574-8063 sales@bindicator.com www.bindicator.com



2014 All rights reserved. All data subject to change without notice.

LXX090737 Rev. J